MODEL DAX 420: EXPLOSIVE GAS DETECTOR $CH_4 - H_2 - C_xH_y$...

DALEMANS GAS DETECTION

The DAX 420 detector was designed to continuously measure the presence of various explosive gases in the air.

Its measurement principle, catalytic combustion, gives it its major benefits:

- very short response time,
- accuracy and reliability of measurements.

By connecting it to a Dalemans unit or to any other instrument that can receive a 4..20 mA signal, you will benefit from a highly flexible installation.

ATEX certified, this detector is especially suitable for the industrial sector, whose applications are located in an explosive atmosphere.

TECHNICAL SPECIFICATIONS

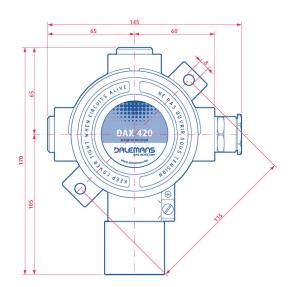


MODEL	DAX 420	STORAGE TEMPERATURE	-40°C to +80°C
SENSING HEAD	Steiplage steel 1 4404 (AISI216L)	TEMPERATURE RANGE	-20°C to +55°C
SINTERED METAL FILTER	Stainless steel 1.4404 (AISI316L)	AMBIENT HUMIDITY	20 - 90 % HR
JUNCTION BOX	Aluminium	INTERMITTENT HUMIDITY	10 - 99 % HR
DIMENSIONS / WEIGHT	193 x 145 x 90 mm / 1.500 g	PRESSURE	90 - 110 kPa
SENSOR TYPE / OUTPUT SIGNAL	Catalytic (Pellistor) / 3-wire 420 mA current loop	CABLE CROSS SECTIONAL AREA	0.75 - 2.5 mm2 (solid wires)
ADJUSTMENTS	Zero and calibration by internal potentiometers	CABLE CRUSS SECTIONAL AREA	
MEASURING RANGE	0 - 100 % LEL	MAX. CABLE LENGTH	1.000 m
RESOLUTION	\pm 3% full scale < 60% LEL	LOOP RESISTOR	50 - 750 ohms
	\pm 3% full scale < 60% LEL	INGRESS PROTECTION	IP 6X (dust tight)
RESPONSE TIME (T90)	< 30 sec.	CABLE ENTRIES	1 x M20 / 6.1 - 11.7 mm (other size upon request)
EXPECTED OPERATING LIFE SPAN	> 2 years	HAZARDOUS AREAS	Zones 1 or 2 (gas) - Zones 21 or 22 (dust)
SUPPLY VOLTAGE	19 - 30 Vdc	EQUIPMENT GAS GROUPING	IIC (methane, propane, ethylene, hydrogen, acetylene)
SUPPLY CURRENT*	Max. 90 mA	CERTIFICATES	FTZU 09 ATEX 0182

* Depends on the type of sensor used

Approval (ATEX + IECEx): II 2G Ex d IIC T6 II 2D Ex tD A21 IP6X T85°C Standards: EN 60079-0:2006, EN 60079-1:2007, EN 61241-0:2006, EN 61241-1:2004

DIMENSIONS (mm)

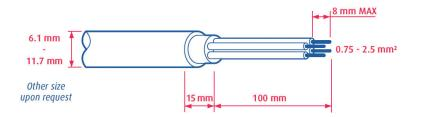




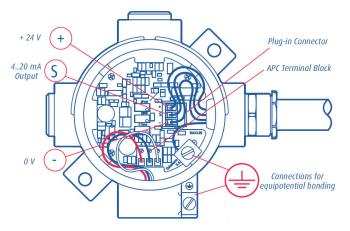


ELECTRICAL WIRING

Wiring must comply with local regulations and standards in force and meet the electrical requirements of the detector DAX 420. Dalemans recommends the use of colour coded cable with solid wires (3 + 1 for junction box earthing). The acceptable cross sectional area of the cable is 0.75 to 2.5 mm² and depends on the type of sensor used and the distance between the detector and the control unit/PLC. For more information about the cross sectional area of the cable and the maximum cable length, please refer to the instruction manual of the control unit/PLC. The overfall cable diameter must be within the range given in image. The junction box may be earthed through the cable shield. The cable shield must be connected to the ground at the control unit/PLC. The cable gland must be sufficiently tightened on the cable to ensure a good sealing.



CONNECT THE DETECTOR



- Loosen the locking screw of the junction box cover using the 1.5 mm hex key OUT00000115 and completely turn the cover counterclockwise to unscrew it.
- Connect wires according to the diagram given in image. Wires must be stripped and plugged so that the gap between insulation and the metallic edge of the terminal connection does not exceed 1 mm distance.
- Internal and external connections are available for equipotential bonding. For the external connection, the cross sectional area of the bonding conductor should be of at least 4 mm².
- Screw up the cover on the junction box, hand tighten 1/4 turn. Put the locking screw of the cover back in place and tighten with the 1.5 mm hex key OUT0000115.

EXAMPLE OF PLACEMENT FOR SOME FLAMMABLE GASES*

GAS	FORMULA	DENSITY (air=1)	DETECTOR(S) POSITION
Acetylene	(CH) ₂	0,90	Ceiling + floor
Butane	C ₄ H ₁₀	2,05	Floor
Cracked gas	-	0,47	Ceiling
Ethylene oxide	C_2H_40	1,52	Floor
Hydrogen	H ₂	0,07	Ceiling
Isobutane	(CH ₃) ₃ CH	2,00	Floor
Methane	CH_4	0,55	Ceiling
Natural gas	-	0,68	Ceiling
Propane	$C_{3}H_{8}$	1,56	Floor
Propane-air	-	±1,15	Ceiling + floor

*This list is not exhaustive. Contact Dalemans for further information.



Investigación y Producción S.L. Zweigniederlassung Deutschland 63457 Hanau - Voltastraße, 10 Deutschland / Germany Tel.: (+49) 06181/9587-0 Fax: (+49) 06181/958723 info@simka.de - www.simka.de



C/Invierno, 4-6 Pol. Ind. "El Malvar" 28500 Arganda del Rey Madrid Telf.: (+34) 918 719 294 Fax: (+34) 918 719 256 info@inprosa.net - www.inprosa.net